



Five generations in pursuit of our passion.

For more than 50 years, our family has delivered great fishing to anglers looking for an impressive boat at a sweet deal. This year is no exception, with best-in-class models for every budget. Our innovative hull designs provide superior performance, handling and ride quality, while fully rigged features packages give you better experiences on the water. Plus, Smoker Craft leads the way in flexible layouts that help you combine serious fishing with great days of family fun. So check out this exciting 2017 lineup — and find your passion in a new Smoker Craft.

of the Pros



STANDING STRONG ON FOUR FOUNDATIONS.

It takes a true fisherman to know what makes a better fishing experience. That's why we're constantly taking things to the next level with design, engineering and construction that deliver best-in-class aluminum fishing boats for every budget.

LIVEWELLS

Most Smoker Craft models feature the Freshcatch Pro state-of-the-art livewell system. Our pro livewells are aerated, timed and recirculating, featuring a pump that moves more water and oxygen into the tanks to keep fish active. Highlights include black thru-hulls and a PowerStream aerator and nozzle.

2 BOW PLATFORMS

Our exclusive raked-back bow provides for wider beams and large, open casting platforms. Flush in-floor storage and livewells give you unobstructed space for maneuvering. And the enhanced interior depth of our deep-V hulls provides added safety in rough conditions.

3 ROD STORAGE

Our rod storage spaces are designed to give you the ability to take along your favorite gear, access it easily when you need it and keep it safely stowed for unobstructed platforms and cockpit. Select models feature lockable bow in-floor center storage that holds up to eight rods.

CONSOLES

Smoker Craft deluxe consoles put all the controls at your fingertips. The distinctive styling goes hand in hand with an ergonomic layout, featuring easy-to-read gauges and toggle switches. Hydraulic steering comes standard or is an option on many models, while an optional sonar unit or depth finder is a great way to enhance your experience.



THE INDUSTRY'S BEST WARRANTY. PERIOD.

Only a company with the proven history and longevity of a brand like Smoker Craft can offer something like this:

- Limited lifetime warranty on hull and structure
- 6-year warranty on all components, carpet, upholstery and electronics
- All parts and labor
- Transferable to second owner





At Smoker Craft, we are committed to continuous innovation with countless details that keep our boats out in front. Here are just a few of the new features you'll find on our 2017 lineup.

STANDARD ON ALL PRO MAG AND EXPLORER SERIES BOATS.

VENTILATION SYSTEM

Smoker Craft is proud to offer the all-new exclusive Yarblow Ventilation System that better protects your expensive fishing gear and tackle by preventing rust and corrosion. Yarblow uses pressurized air to eliminate mold and mildew in the bilge and dry storage areas resulting from humidity and normal precipitation. It's all part of our commitment to providing peace of mind and giving you more value for your investment.

How it Works

Yarblow is controlled by a convenient switch on the driver's console, which when turned on, allows pressurized airflow through the bilge and storage areas, resisting moisture accumulation. The blower will run intermittently until the switch is turned off or the charger is unplugged.

> BLOWER BATTERY CHARGER VENT/AIR INTAKE –AIR FLOW







FLUSH-MOUNT SONAR

Select Smoker Craft models offer new state-of-the-art consoles that take technology features to the next level. For example, new larger flush mount sonar graphs by Lowrance are now available, giving you a better experience at the helm.



LED INTERIOR LIGHTING

Select Smoker Craft boats now feature state-of-the-art LED interior lighting for added safety and convenience. Contemporary styling and technology come together to drive the future of great fishing boats.





INTEGRATED TRACK SYSTEM

Smoker Craft is proud to introduce the exclusive new IGTS Integrated Track System. This innovative gunnel design allows for easier installation of rod holders, downriggers and other accessories. The IGTS System is the ideal prep for Bert's Custom Tackle packages, developed by legendary fishermen to meet the individual needs of serious anglers. Ask your dealer to learn more.



BERT'S CUSTOM TACKLE STARTER CRADLE PACKAGE Two 2" Riser/Cradles • Two 6" Riser/Cradles

BERT'S CUSTOM TACKLE ANGLER CRADLE PACKAGE Tool Holder · Cup Holder · Two 2" Riser/Cradles Two 6" Riser/Cradles · Two 10" Riser/Cradles BERT'S CUSTOM TACKLE ANGLER TUBE PACKAGE Tool Holder · Cup Holder · Four Tube Rod Holders

> BERT'S CUSTOM TACKLE PRO PACKAGE

Tool Holder · Cup Holder · Two Rod Trees Two Rod Holder Tubes · Two 2" Riser/Cradles Two 6" Riser/Cradles · Two 10" Riser/Cradles



Backed by five generations of family pride, each Smoker Craft reflects our heritage of quality and attention to detail. Our construction methods set us apart, starting with the finest materials, state-of-the-art equipment and American workmanship. From innovative hull designs to final fit and finish, we continuously strive to build boats our owners can be proud of for years to come.

PRIDE GOES IN BEFORE OUR NAME GOES ON.

TRANSOM

The transom board is made of 1.5" pressure treated plywood, which is covered by our Limited Lifetime Warranty. The board is sandwiched between the aluminum transom and a second aluminum sheet and anchored using stainless steel bolts.

SIDE PANELS

The side panels are strengthened by rolling lap strakes into the aluminum, adding rigidity to the sides that prevents the "oil can" appearance of many other boats.

PERFORMANCE HULL SYSTEM (PHS)

Our exclusive Performance Hull System is a completely customizable trim tab feature that increases speed, reduces pounding, eliminates porpoising and provides improved efficiency with less fuel consumption and engine laboring. The system allows you to tune your hull to maximize performance, depending on the weight and horsepower of your engine. Additional benefits include improved visibility, reduced wake size, better handling and less hull stress.



HYDRA-LIFT REVERSE CHINE HULL

Our exclusive high-performance hull provides superior lift to get you out of the hole and on plane quickly. The reverse chine design keeps the bow down during acceleration, provides sports-car-style turning agility and offers exceptional stability both while running at high speeds and while at rest.

SPRAY RAILS

Hydra-Lift Spray ra much cl breakin

Spray rails are rolled into the side panels, giving a much cleaner appearance and eliminating the linebreaking rough edges found on many other boats. The combination of spray rails with the Hydra-Lift reverse chine design delivers the driest ride in the industry.

YARBLOW VENTILATION SYSTEM

The all-new exclusive Yarblow system protects your gear and tackle from rust and corrosion by using pressurized air to eliminate mold and mildew in the bilge and dry storage areas. Standard on Pro Mag and Explorer series boats. See page 3 for more details. Only available on Pro Mag and Explorer Series boats.



VARBLOW VENTILATION SYSTEM

IGTS (INTEGRATED TRACK SYSTEM)

The exclusive new IGTS Integrated Track system is an innovative gunnel design that allows for easier installation of rod holders, downriggers and other accessories. See page 4 to learn more about this exciting new feature. Only available on Pro Mag and Explorer Series boats.

LED LIGHTS

Pro Mag and Explorer feature the added style, safety and convenience of interior LED lighting.

NEX GEN HULLS

Smoker Craft's next-generation hulls (on select Pro Mag and Explorer models) feature a longitudinal stringer system for internal support, instead of cross ribs. The stringer system is welded together in a jig to ensure proper alignment and is riveted to the hull bottom to create a uniform hull structure.

AIRS

The Hydra-Lift Hull is supported by Smoker Craft's exclusive Advanced Integrated Rib System (AIRS). This integrates heavy machine-formed, hat-shaped ribs in the bow with cross ribs on 10" centers on the bottom. The bow ribs conform to the contour of the bow and angle toward the cross ribs to add strength to the critical area of the hull when the boat is running. Floor

stringers are fastened to the cross ribs to support the floor panels and enhance hull strength.



CONSTRUCTION YOU CAN COUNT ON.

UPHOLSTERY

Produced in-house for quality control and customization, Smoker Craft upholstery is precision cut and installed using only stainless, non-corrosive fasteners. Cushioning foam is biocide treated to help prevent mildew and fungal growth that can discolor vinyl. This process is a key differentiator when comparing Smoker Craft to other manufacturers.

CARPET & VINYL

Smoker Craft casting platforms and decks are covered in marine-grade carpet that is both glued and stapled, while cockpits feature easy-to-clean vinyl. Optional snap-in carpet can be added over the vinyl for added comfort.

FLOOR PANELS

Our pressure treated plywood floors are 5/8" in the cockpit and 3/4" on the casting decks. They carry a lifetime warranty and will not warp or rot.

INJECTED FOAM FLOTATION

Unlike other manufacturers, we inject foam flotation into pre-routed holes in the floor panels to fill the entire cavity under the floor. The adhesive property of our foam allows it to bond to both the floor panels and the hull providing enhanced support and excellent sound dampening.

TWICE-BAKED PAINT FINISH

The Smoker Craft paint method includes 3 coats of base urethane and 3 coats of accent color, then baking under infrared heating coils after each step—giving it a twice-baked, diamond hard finish that is resistant to chipping and fading, looking great for years to come.

ZINC CHROMATE PRIMER

Zinc Chromate primer is chemically etched into the aluminum hull, forming a corrosion-resistant surface. This also creates an even, bondable surface for the final paint layer.

HIGH-GRADE ALUMINUM

Smoker Craft boats start with 5052 H34 Cold-Rolled Aluminum for its superior strength, hardness and corrosion resistance. Computerized fabrication equipment delivers precision components and ensures consistent quality.

DOUBLE RIVETS

The sides and transom are riveted with a double row of airplane-style rivets on the seams on all models 17' and above. The rows are offset to completely seal the seam.

GAS TANK INTEGRATION

We place the gas tanks below the floor toward the center of the boat between the floor stringers to centralize the weight of the fuel. This gives the boat a softer ride and helps keep the bow down.

5-KEEL CONSTRUCTION

While many manufacturers have stopped adding keels, we continue to use up to 5 keels on our hulls to provide longitudinal strength and protect the bottom when beaching or trailering. In addition, the keels help the boat plane quickly by breaking the water during acceleration. They also improve tracking and help hold position while fishing.

ONE-PIECE BOTTOM

The Hydra-Lift Hull begins with a one-piece bottom, unlike many other manufacturers. Aluminum gauge ranges from .100" to .125".





LAUNCHING A BOLD NEW LEADER.

IFE TIME

For 2017, we're proud to introduce the seriously ramped-up Pro Mag series. Striking new graphics and interior design signal the rollout of a wide range of innovations. It all starts with new stateof-the-art consoles that are prepped for the latest technologies, including large, flush mount sonar units. Another exclusive is the new Yarblow Ventilation System that uses pressurized air to eliminate mold and mildew in the bilge and dry storage areas to better protect your gear. And to ensure Pro Mag's best-in-class status, it now features the IGTS Integrated Track System for easy, reliable installation of your favorite rod holders, downriggers and other accessories. Other new highlights include contemporary LED lighting and exclusive Freshcatch Pro livewells.

MAXIMUM HP 90-175 LENGTH 16'4"-18'10" BEAM 92"-96"

SILVER METALLIC WITH BLUE STRIPE SILVER METALLIC WITH WHITE STRIPE

COLORS

Pro Mag

172 PRO MAG Shown with optional Bert's Custom Tackle Angler Cradle Package, trolling motor, and flush mounted sonar unit.

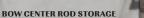
9





[©]УАМАНА





Ē

ē

ā



•

FRESHCATCH PRO 25-GALLON LIVEWELL



IN-FLOOR ROD STORAGE



.125"

17°

Rib Gauge

Deadrise at Transom

.125"

17°

.125"

17°

.125"

10°

.125"

10°







MERCURY

IT THE LAST

THE NEW CHOICE FOR MAXIMUM VERSATILITY.

Explorer

With the new fully featured Explorer series, we've combined fishing excellence with a wide range of versatile extras for serious family fun. A spacious cockpit, flip-up stern jump seats and an optional ski tow provide something for everyone, while serious anglers will be right at home with large casting platforms and state-of-the-art consoles. Lockable rod storage keeps your gear safe, while the all-new exclusive IGTS Integrated Track System lets you easily customize your boat with rod holders, downriggers and more.

махімим нр 150-175

LENGTH 17'2"-18'10" COLORS SILVER ME

BEAM

96"





172 EXPLORER Shown with optional Bert's Custom Tackle Angler Tube Package, two 6" riser cradles, ski pylon, trolling motor, and sonar unit.

STANDARD FEATURES

- Versatility reigns with this convertible walk-through bow casting platform
- Hydraulic steering (182) and a deluxe console with chrome-accented gauges: speedometer, tachometer, voltmeter and fuel gauge
- Pro capacity, top-of-the-line livewells protect your catch (182) Stern: Freshcatch Pro 23 gallon, Bow: Freshcatch 15 gallon (172) Stern: Freshcatch Pro 15 gallon, Bow: Freshcatch 15 gallon
- Wood-free deluxe fishing seats with the versatility of 6 seat bases
- Our exclusive Yarblow Ventilation System protects gear and tackle from rust and corrosion

SMOKER

- The innovative Integrated Gunnel Track System allows for easy installation of rod holders and other tackle accessories
- Full vinyl cockpits and casting platforms provide durable fishing space
- Interior LED lighting illuminates surroundings
- Rear flip-up jump seats offer versatile seating options and extra storage
- Onboard, two bank battery charger
- Cockpit Sea Weave flooring
- Lifetime +6 Warranty



POPULAR OPTIONS

• All Weather Package (see page 41 for details)

MERCURY

- Power Package (see page 41 for details)
- Trolling Motor with Quick Disconnect
- In-Dash Lowrance Sonar Unit
- Ram Mount Humminbird Sonar Unit
- Full Enclosure (Side, Aft, Walk-Thru & Bow Cover)
- Fisherman's Top
- Snap-On Mooring Cover
- Sea Star Hydraulic Steering (172)
- Additional Fishing Seat
- Snap-in Carpet
- Depth Gauge
- Trailerable Ratchet Cover



Standard

Hydraulic

Steering

182



Featuring the VARBLOW

172

Diverge Unewail









THE AFFORDABLE WAY TO HAVE IT ALL.

Year after year, Ultima is the best-of-both-worlds choice for fishing and family fun. This budget-friendly favorite offers a convertible walk-through bow-casting platform, rear flip-up jump seats and an optional integrated ski pylon. You'll also enjoy a new deluxe console with a full gauge array, as well as lockable in-floor rod storage with convertible ski storage. For better fishing experiences, Ultima offers ergonomic, wood-free fishing seats with the flexibility of six seat bases, and large bow and stern aerated livewells help ensure your catch makes it safely home.

махімим нр 150-175 LENGTH 17'3"-18'5" BEAM 96" COLORS BLACK with White Stripe and Red Graphic BLACK with White Stripe and Gray Graphic





STANDARD FEATURES

- Versatility reigns with this convertible walk-through bow casting platform with 18 oz. carpet
- Lockable in-floor rod storage with convertible ski storage and port and starboard lockable, top-loading rod storage
- Deluxe console with chrome-accented gauges: speedometer, tachometer, voltmeter, fuel gauge and AM/FM stereo with speakers
- Aerated livewells protect your catch (182) Stern: Freshcatch Pro 23 gallons, Bow: Freshcatch 12 gallons (172) Stern: Freshcatch Pro 15 gallons, Bow: Freshcatch 12 gallons
- · Wood-free fishing seats with the versatility of 6 seat bases
- Rear flip-up jump seats
- Sea Weave cockpit flooring
- LED lit storage areas
- Durable .100" gauge (172) and .125" gauge (182) one-piece hull with 17-degree deadrise
- Lifetime +6 Warranty

POPULAR OPTIONS

- All Weather Package (see page 41 for details)
- Power Package (see page 41 for details)
- Family Ski Package (includes ski pylon and 2-step boarding ladder)
- Trolling Motor with Quick Disconnect
- Sonar Unit
- Battery Charger
- Full Enclosure
- Fisherman's Top
- Mooring Cover
- Bow Cover



- 48" Track Lock
- Additional Deluxe Fishing Seat
- 2-Step Boarding Ladder
- Snap-in Carpet
- Depth Gauge
- Hydraulic Steering (standard on 182)
- Xtreme Steering
- Tilt Steering
- Trailerable Ratchet Cover

-	-		
\wedge		1	
		1-	
	-		
10	5		
8	8	18	
20		8.	
	8.	1	
	Standard Hydraulic Steering	- 0	

172

182

Chormone .

	182	172
Maximum HP	175	150
Fuel Capacity (gal.)	27	24
Length	18'5"	17'3"
Beam	96"	96"
Dry Weight (Ib)	1425	1305
Capacity (Persons/Ib)	8/1750	7/1000
Seats	3	3
Interior Depth	27"	25"
Depth	41"	40"
Transom Width	96"	88"
Transom Ht. (Engine)	25"	25"
Bottom Gauge	.125"	.100"
Side Gauge	.080"	.080"
Rib Gauge	.125"	.125"
Deadrise at Transom	17°	17°







EXPAND YOUR CAPACITY FOR FUN.

Pro Angler XL continues to lead its class in feature-packed value, providing spacious comfort and high quality amenities. You'll enjoy a large bow-casting deck, extended rear fishing area and deluxe, ergonomic fishing seats with the versatility of six seat bases. Lockable rod storage protects your gear, while extra large pro capacity livewells protect your catch. And you can customize your boat with popular options, including the Power Package with trolling motor and sonar unit and the All Weather Package with Fisherman's Top to help extend your fishing season.

MAXIMUM HP 90-175

®yamaha°

LENGTH 16'3"-18'5" BEAM 91"-96" COLORS SILVER METALLIC WITH BLUE STRIPE SILVER METALLIC WITH RED STRIPE

· Pro Angler XL ·

- 11-

YAMAHA

182 PRO ANGLER XL Shown with optional deck mount track system ski pylon, trolling motor, and sonar unit.



000

MANAHS

182XL • SPLIT FLIP-UP BENCH SEAT



182xL 172xL

171xL

162xi

161xL



EVINRUDE 🔞

STANDARD FEATURES

- Automotive-style console with speedometer, tachometer, fuel gauge and lighted rocker switches
- Protect your catch for the entire ride with extra large pro capacity livewells (182XL) Stern: Freshcatch Pro 28 gallon, Bow: Freshcatch 15 gallon (172XL, 171XL) Stern: Freshcatch Pro 25 gallon, Bow: Freshcatch 15 gallon (162XL, 161XL) Bow: Freshcatch 25 gallon
- Comfortable, ergonomic, wood-free fishing seats with the versatility of 6 seat bases (172XL only), and 5 seat bases (162XL, 161XL)
- AM/FM Stereo (182XL, 172XL, 171XL)
- Vinyl cockpit for easy cleanup and durability
- Large bow and stern casting platforms with 18 oz. carpet
- Port and starboard top-loading lockable rod storage (182XL, 172XL)
- Heavy gauge .100" one-piece bottom
- Lifetime +6 Warranty



POPULAR OPTIONS

- All Weather Package
- (see page 41 for details) Power Package
- (see page 41 for details) Trolling Motor with Quick Disconnect
- Sonar Unit
- Battery Charger
- Split Flip-Up Bench Seat (NA 161XL)
- Additional Fishing Seat
- Full Enclosure
- Mooring Cover
- **171 PRO ANGLER XL** Shown with optional trolling motor and sonar unit.

	PLUS
LIFE	TIME
LIMITED	LIFETIME WARRANTY

Fisherman's Top		182XL	172XL	171XL	162XL	161XL
Bow or Cockpit Cover2-Step Boarding Ladder	Maximum HP	175	150	150	90	90
Snap-in Carpet	Fuel Capacity (gal.)	27	24	24	20	20
Depth GaugeAM/FM Stereo	Length	18'5"	17'3"	17'3"	16'3"	16' <mark>3"</mark>
(162XL, 161XL) • Hydraulic Steering	Beam	96"	96"	96"	91"	91"
Xtreme Steering	Dry Weight (Ib)	1425	1305	1305	900	9 <mark>00</mark>
No Feedback Tilt SteeringTrailerable Ratchet Cover	Capacity (Persons/Ib)	8/1075	7/1000	7/1000	5/700	5/700
	Seats	3	3	3	2	2
	Interior Depth	27"	25"	25"	27"	27"
	Depth	41"	40"	40"	37"	37"
	Transom Width	96"	96"	96"	84"	84"
A STATE	Transom Ht. (Engine)	XLS	XLS	XLS	LS	LS
	Bottom Gauge	.125"	.100"	.100"	.100"	.100"
	Side Gauge	.080"	.080"	.080"	.070"	.070"
ATTACK A	Rib Gauge	.125"	.125"	.125"	.125"	.125"
	Deadrise at Transom	17°	17°	17°	10°	10°







WE BUILD IT. YOU RIG IT.

Pro Angler offers serious anglers the opportunity to choose the features and layout that work for you. This amazing value provides large bow and stern casting platforms, a large aerated livewell, lockable rod storage and an automotive-style console with speed, tach and fuel gauges as well as lighted rocker switches. Choose popular options, including the Power Package, All Weather Package, hydraulic or Xtreme steering, an AM/FM stereo and much more to make it your own.

MAXIMUM HP 60-140

Length 16'0"-16'8" BEAM 81"-92"



COLORS

Pro Angler

.



172 PRO ANGLER Shown with optional trolling motor and sonar unit.

25





WOOD-FREE FISHING SEAT

161 PRO ANGLER ith optional trollin Itor and sonar uni

172

162


MERCURY

STANDARD FEATURES

- The Pro Angler features an automotive-style console with speedometer, tachometer, fuel gauge and lighted rocker switches
- Freshcatch 25-gallon livewell protects your catch
- Wood-free fishing seats with the versatility of 6 seat bases (172 only) or 5 seat bases (162, 161)
- Vinyl cockpit for easy cleanup and durability
- Large bow and stern casting platforms with 18 oz. carpet
- Port and starboard top-loading lockable rod storage (172)
- Heavy gauge .100" one-piece bottom
- Lifetime +6 Warranty

POPULAR OPTIONS

- All Weather Package (see page 41 for details)
- Power Package (see page 41 for details)
- Trolling Motor with Quick Disconnect
- Sonar Unit
- Battery Charger
- Split Flip-Up Bench Seat (NA 161)
- Additional Fishing Seat
- Full Enclosure
- Mooring Cover
- Fisherman's Top
- Bow or Cockpit Cover



172 • LOCKABLE, TOP-LOADING PORT ROD STORAGE



• 2-Step Boarding Ladder

• Snap-in Carpet

• Depth Gauge

• AM/FM Stereo

Hydraulic Steering

• No Feedback Tilt Steering

Xtreme Steering

1000	172	162	161
Maximum HP	140	60	60
Fuel Capacity (gal.)	24	16	16
Length	16'8"	16'0"	16'0"
Beam	92"	81"	81"
Dry Weight (lb)	1225	845	845
Capacity (Persons/Ib)	5/675	5/675	5/680
Seats	3	2	2
Interior Depth	24"	25"	25"
Depth	34"	33"	33"
Transom Width	91"	74"	74"
Transom Ht. (Engine)	LS	LS	LS
Bottom Gauge	.100"	.100"	.100"
Side Gauge	.080"	.070"	.070"
Rib Gauge	.100"	.100"	.100"
Deadrise at Transom	14°	10°	10°

161

BIG ADVENTURES IN A COMPACT SIZE.

Resorter gets you on the water in an easy-to-tow, easy-to-store length. Count on Smoker Craft quality for years of reliability - from its wood-free fishing seats and Freshcatch livewell to its large dry bow storage and side-mounted rod holders. Enjoy the flexibility to rig it with great options, including a trolling motor, an additional fishing seat and more.

STANDARD FEATURES

- Automotive console with speedometer, tachometer and lighted rocker switches
- Freshcatch 18-gallon center bow livewell protects your catch
- Two wood-free fishing seats with the versatility of 6 seat bases
- Large dry bow storage and sidemounted rod holders help you keep everything safely stowed away
- Large bow and stern casting platforms with 18 oz. carpet
- Vinyl cockpit for easy cleanup and durability
- Heavy gauge .100" aluminum one-piece bottom
- Lifetime +6 Warranty

POPULAR OPTIONS

- Power Package (see page 41 for details)
- Trolling Motor with Quick Disconnect
- Battery Charger
- Additional Fishing Seat
- 2-Step Boarding Ladder
- Mooring Cover
- Depth Finder

COLOR



Resorter

OYAMAHA

ЭЧАМАНА





Shown with optional trolling motor and sonar unit

DRIVER'S CONSOLE



Flost Storing thorage

Lines

151

50

15'1"

75"

675

4/580

2

23"

30"

73"

LS

.100"

.064"

.064" 5°

Maximum HP

Length

Beam

Seats

Depth

Dry Weight (lb)

Interior Depth

Transom Width

Bottom Gauge Side Gauge

Rib Gauge

Transom Ht. (Engine)

Deadrise at Transom

Capacity (Persons/Ib)

Fuel Capacity (gal.)

GET MORE FROM YOUR UTILITY.

Pro Camp delivers what you'd expect from a Smoker Craft—a quality, reliable utility boat with exceptional added value. It features a huge bow casting platform—because after all, that's why you're out here. Plus, you'll enjoy easy-to-clean vinyl flooring, a large aerated livewell to protect your catch, two durable wood-free fishing seats and side-mounted rod holders.

STANDARD FEATURES

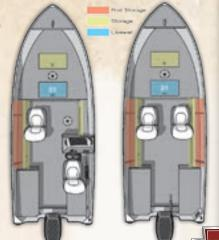
- Freshcatch 21-gallon center bow livewell
- Two wood-free fishing seats
- Side-mounted rod holders protect your gear
- The full vinyl floor is the ultimate in durability and easy cleanup
- A huge bow casting platform sets the Pro Camp apart from other utility boats
- Heavy gauge aluminum with one-piece bottom
- Lifetime +6 Warranty

POPULAR OPTIONS

- Power Package (see page 41 for details)
- Sonar Unit
- Trolling Motor with Quick Disconnect
- Battery Charger
- Additional Fishing Seat
- 2-Step Boarding Ladder
- Portable Fuel Tank
- Mooring Cover
- Depth Gauge

COLORS





161

160

Pro Camp









American Angler

WHEN IT'S TIME TO BRING YOUR "A" GAME.

No matter where you love to fish, the American Angler Series by Smoker Craft is up to the challenge. Big water? Rough weather? These all-welded hulls are ready for anything with their exclusive Torsion Beam Construction built for exceptional strength and shock absorption — plus the peace of mind of a lifetime warranty.



IN PUTTING TOUGHNESS TO THE TEST.

Out here, it's important to know what you're made of. That's why American Angler by Smoker Craft is your best weapon against the elements. This lineup features heavy-gauge, all-welded hulls, spacious layouts with deep interiors, and all the bells and whistles you're looking for. So take a few moments to find out why American Angler is the number one, best-in-class backwoods seller. These boats are built for you.



THE INDUSTRY'S BEST WARRANTY. PERIOD.

Only a company with the proven history and longevity of a brand like American Angler by Smoker Craft can offer something like this:

- · Limited lifetime warranty on hull and structure
- 6-year warranty on all components, carpet, upholstery and electronics
- All parts and labor
- Transferable to second owner









TWICE-BAKED PAINTED HULLS

American Angler full painted hulls provide showroom looks designed to last for years.

MACHINE FORMED RIBS*

Our unique machine formed ribs are stronger and more flexible than the two-ply aluminum used by many competitors.

TORSION BEAM CONSTRUCTION*

Instead of the flat I-Beams that you find in many boats, American Angler uses our exclusive Torsion Beam Construction (TBC) stringer system for exceptional strength and shock absorption.

ALL-WELDED CONSTRUCTION

Every American Angler series boat offers the toughness and reliability of all-welded marine-grade aluminum construction that's backed by a lifetime warranty.

INJECTED FOAM FLOTATION

American Angler models feature injected foam, not poured, between the floor and hull – filling all air pockets. This provides greater strength and buoyancy and reduces noise.


* Pro Lodge, Pro Tracer and Osprey series



2020s PHANTOM Shown with optional tower, fisherman's top and bow rails.



182



222os

202os



Shown with optional jump seats. In-floor fish box not available on 202os.

WHERE BIG WATER MEETS ITS MATCH.

· Bow Rails

• Stern Rails

STANDARD FEATURES

- Treated Floor with Lifetime Warranty
- Full Vinyl Floor
- Elevated Console
- Tachometer, Speed, Volt and Fuel Gauges
- Under Console Storage
- Open Rod Storage
- Tackle Tray
- Toe Holds
- Hydraulic Steering (222os, 202os)
- Coaming Gunnel with Watershed Channel
- Bow Fish Box
- Navigation Lights
- Bilge Pump

POPULAR OPTIONS

- Bow Mount Anchor Release
 Trolling Motor Plug
 - Additional Seat
 - Hydraulic Steering (202, 182)

MERCURY

- Wiper
 Fisherman's Top with Side, Walk Through, & Drop Curtains
- Rigid Frame Soft Top
- Wash Down Kit
- Jump Seats with Storage Box
- Fish Package
- Fuel Water Separator



	222os	202 os	202	182
Maximum HP	225	175	175	150
Fuel Capacity (gal.)	50	50	28	28
Overall Length	24'11"	22'6"	20'1"	18'0"
Beam	94"	93"	93"	88"
Dry Weight (Ib)	1900	1720	1650	1320
apacity (Persons/Ib)	8/1160	6/850	6/850	5/675
Seats	2	2	2	2
Interior Depth	29"	28"	28"	27.5"
Depth	42"	40"	40"	38"
Transom Width	91.5"	90"	90"	84.5"
Transom Ht. (Engine)	25"	25"	25"	20"
Bottom Gauge	.190"	.190"	.190"	.160"
Side Gauge	.125"	.125"	.125"	.125"
Deadrise at Transom	17°	17°	17°	14°



MAXIMUM HP 60

OVERALL LENGTH 16'6"

BEAM 82"

PEWTER HULL WITH RED GRAPHIC PEWTER HULL WITH BLUE GRAPHIC PEWTER HULL WITH BLACK GRAPHIC

COLORS

Pro Tracer

162

LIGHTEN UP FOR EASIER TOWING.

STANDARD FEATURES

- Treated Floor with Lifetime Warranty
- Full Vinyl Floor
- Elevated Console
- Fuel Gauge
- Under Console Storage
- Bow Storage
- Open Rod Storage
- Tackle Tray
- Toe Holds
- Bow Livewell
- Bow Rail
- Navigation Lights
- Bilge Pump
- Fisherman's Top with Side, Walk
 Through, & Drop Curtains

POPULAR OPTIONS

- Trolling Motor Plug
- Cleats (4)
- Downrigger Brackets
- Bow Mount Anchor Release
- Side Jump Seats
- Additional Fishing Seat



	162
Maximum HP	60
Fuel Capacity (gal.)	12
Overall Length	16'6"
Beam	82"
Dry Weight (Ib)	925
Capacity (Persons/Ib)	6/825
Seats	2
Interior Depth	24"
Depth	37"
Transom Width	79"
Transom Ht. (Engine)	20
Bottom Gauge	.100"
Side Gauge	.100"
Deadrise at Transom	10°













МАХІМИМ НР 65-200 OVERALL LENGTH 16'0"-20'6" BEAM 86"-92" COLORS CAMEL GRAY OD GREEN WHITE (20 ONLY)

Sportsman 20

BETTER BASICS. BUILT TO LAST.

STANDARD FEATURES

- Treated Floor with Lifetime Warranty
- Full Vinyl Floor
- Fuel Gauge
- Bow Storage
- Open Rod Storage
- Tackle Tray
- Toe Holds


POPULAR OPTIONS

- Trolling Motor Plug
- Cleats (4)
- Downrigger Brackets
- Bow Mount Anchor Release
- Additional Fishing Seats

PRO SERIES FEATURES

- Lockable Rod Boxes
- Livewell
- Upgraded Graphics





5		20 PRO V	1866/ 1866pro	1660/ 1660pro
	Maximum HP	200	90	65
	Fuel Capacity (gal.)	36	34	18
	Overall Length	20'6"	18'0"	16'0"
	Beam	97"	94"	86"
	Dry Weight (Ib)	1200	875	700
RES	Capacity (Persons/Ib)	6/825	6/900	6/900
	Interior Depth	27"	26"	23"
	Depth	33.5"	29"	26"
	Transom Width	92"	92"	88"
	Transom Ht. (Engine)	25"	20"	20"
	Bottom Gauge	.160"	.100"	.100"
	Side Gauge	.125"	.100"	.100"

10°

Deadrise at Transom

10°

10°











 \odot

E

FREEDOM TILLER



 \odot



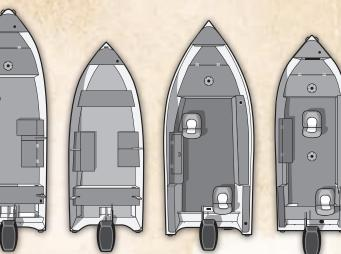
 \odot

WITH SIDE CONSOL

14' BIG FISHERMAN

168 PRO MAG

140 PRO MAG



	-		-					0			-					
/	Maximum HP	Fuel Capacity (gal.)	Overall Length	Beam	Depth	Interior Depth	Transom Width	Transom Ht. (Engine)	Dry Weight (Ib)	Maximum Persons	Maximum Capacity (Ib)	Color	Bottom Gauge	Side Gauge	Rib Gauge	
180 Freedom Tiller	90	N/A	18'11"	89"	N/A	35"	85"	LS	875	6	900	Beige & Black	.100"	.080"	N/A	
180 Freedom Side Console	125	18	18'11"	89"	N/A	35"	85"	LS	875	6	900	Beige & Black	.100"	.080"	N/A	
160 Freedom Tiller	75	N/A	16'11"	89"	N/A	35"	85"	LS	875	6	900	Beige & Black	.100"	.080"	N/A	
160 Freedom Side Console	90	18	16'11"	89"	N/A	35"	85"	LS	875	6	900	Beige & Black	.100"	.080"	N/A	
16' Big Fisherman	40	N/A	16'5"	70"	31"	22"	63"	LS	460	5	1100	Black	.070"	.060"	.064"	
14' Big Fisherman	35	N/A	14'2"	68"	30"	22"	60"	LS/SS	395	4	1100	Black	.070"	.060"	.064"	
168 Pro Mag	40	N/A	16'0"	81"	33"	25"	74"	LS	700	5	1250	Charcoal	.080"	.070"	.080"	
140 Pro Mag	35	N/A	14'5"	67"	30"	19"	59"	LS/SS	475	4	975	Charcoal	.070"	.060"	.064"	
15' Alaskan TL Split Seat DLX	35	N/A	14'11"	68"	27"	21"	59"	LS	270	4	850	Gray	.070"	.060"	.064"	
15' Alaskan TS Split Seat DLX	35	N/A	14'11"	68"	27"	21"	59"	SS	270	4	850	Gray	.070"	.060"	.064"	
13' Alaskan TL Split Seat DLX	25	N/A	12'11"	66"	26"	20"	56"	LS	225	3	700	Gray	.064"	.060"	.064"	
13' Alaskan TS Split Seat DLX	25	N/A	12'11"	66"	26"	20"	56"	SS	225	3	700	Gray	.064"	.060"	.064"	
12' Alaskan TL	15	N/A	11'10"	63"	24"	19"	56"	LS	185	3	700	Gray	.050"	.050"	.064"	
12' Alaskan TS	15	N/A	11'10"	63"	24"	19"	56"	SS	185	3	700	Gray	.050"	.050"	.064"	
16' Voyager	40	N/A	16'2"	68"	29"	20"	56"	LS	290	5	1100	Black	.100"	.060"	.064"	
14' Voyager	35	N/A	14'2"	68"	30"	30"	60"	LS/SS	230	4	1000	Black	.070"	.060"	.064"	
14' Voyager Split Seat	35	N/A	14'2"	68"	30"	30"	60"	LS/SS	230	4	1000	Black	.070"	.060"	.064"	
14' Canadian	15	N/A	13'10"	59"	20"	20"	50"	SS	130	4	700	White	.050"	.050"	.050"	
12' Canadian	10	N/A	11'9"	56"	20"	20"	50"	SS	112	3	600	White	.050"	.050"	.050"	
1648 Jon	35	N/A	16'0"	72"	22"	22"	71"	LS/SS	295	4	900	Olive	.080"	.080"	.072"	
1448 Jon	25	N/A	14'0"	72"	22"	22"	71"	LS/SS	260	3	900	Olive	.080"	.080"	.072"	
1436 Jon	20	N/A	14'0"	57"	18"	18"	56"	SS	185	3	395	Olive	.080"	.080"	.064"	
1232 Jon	6	N/A	12'0"	51"	16"	16"	50"	SS	120	2	390	Olive	.050"	.050"	.050"	
1032 Jon	3	N/A	10'0"	51"	16"	16"	50"	SS	100	2	290	Olive	.050"	.050"	.050"	



SYANAH

RAFT

RO MAG

12' CANADIAN



	махімим нр 3-125
7	OVERALL LENGTH 10'0"-18'11"
	BEAM 51"-94"
	COLORS BEIGE/BLACK

CHARCOAL

BLACK

WHITE

GRAY

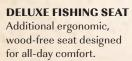
OLIVE

SMOKER CRAFT

INTER



DRIVER'S CONSOLE Distinctive styling, ergonomic layout and easy-to-read gauges.



SEASTAR xtreme

PREMIUM STEERING OPTIONAL Maximum steering control and comfort suitable for use with high-performance propellers and jack plates.



SNAP-IN CARPET OPTIONAL Quickly convert from easy-to-clean vinyl flooring to the comfort of plush carpeting.



All-Weather Package Includes Mooring Cover, Snap-in Carpet and Fisherman's Top.

interaction and or period on the left of



•

STEREO AM/FM stereo with backlit screen and buttons, J-port and two speakers.



AUDIO SPEAKERS 2-way marine speakers to further enhance your day on the water.



SKI PYLON OPTIONAL Quickly go from fishing to water sports with this ski pylon.



2-STEP BOARDING LADDER OPTIONAL Lightweight, maintenance-free platform with fold-down step for water sports and family fun.



optimize your boat's performance with premium steering options.

U **Power Package**

Includes Trolling Motor with Quick Disconnect, Sonar Unit and Power Prep -Factory-Rigged Motor and Accessories.

41



FULL ENCLOSURE OPTIONAL Extend your fishing season with easy-toraise protection from the elements.



FISHERMAN'S TOP OPTIONAL Polyester top with stainless steel fittings and matching storage boot adds welcome shade to your boat.



MOORING COVER OPTIONAL Custom fitted to keep your boat clean, dry and ready to go.



TRAILERABLE RATCHET COVER OPTIONAL


A ratchet fastening system easily secures this advanced cover to the boat with a precision fit and quick-release feature.

NORTH **AMERICAN ANGLER**



FLIP-UP JUMP SEAT OPTIONAL Convert from a spacious casting deck to additional passenger seating at the stern.

At Smoker Craft, we're proud to offer a wide range of options and upgrades to help you extend your fishing season and maximize your time on the water.



DELUXE HELM & COMPANION SEAT OPTIONAL Enhanced comfort and support while cruising to your favorite spot.



JUMP SEATS OPTIONAL Provide space-saving additional seating.



WASH DOWN KIT OPTIONAL



Convenient spray-down for easier cleanup.





TOWER OPTIONAL Keeps your rods ready to go and out of the way.



TRANSOM DOORS OPTIONAL Provide additional out-of-the-way storage in the stern.



BOW RAILS OPTIONAL Offer enhanced safety, especially for young anglers.

LIVEWELLS

FRESHCATCH LIVEWELL

Our aerated livewells are timed for convenience and feature a PowerStream nozzle, a single bilge and black thru-hulls.



FRESHCATCH PRO LIVEWELL Our pro livewells are aerated, timed

and feature a recirculating pump to move more water and oxygen into the tanks to keep fish active. Highlights include black thru-hulls and PowerStream aerator and nozzle.



Standards & Options




•

otions •	182 PRO MAG	172 PRO MAG	171 PRO MAG	162 PRO MAG	161 PRO MAG	182 EXPLORER	172 E XPLORER	182 ULTIMA	172 ULTIMA	182 PRO ANGLER XL	172 PRO ANGLER XL	171 PRO ANGLER XL	162 PRO ANGLER XL	161 PRO ANGLER XL	172 PRO ANGLER	162 PRO ANGLER	161 PRO ANGLER	151 RESORTER	161 PRO CAMP	160 PRO CAMP
COLORS																				
Silver Metallic with Red Stripe Silver Metallic with Blue Stripe	• S	• S	• S	• S	• S	• S	• S	•	•	S	S	S S	S	S S		•	· ·	· ·	•	
Silver Metallic with White Stripe	S	S	S	S	S	S	S	•	•	•	•	•	•	•	•			•	•	•
Black with White Stripe and Red Graphic	•	•	•	•	•	•	•	S	S	•	•	•	•	•	•	•	•	•	•	•
Black with White Stripe and Gray Graphic	•	•	•	•	•	•	•	S	S	•	•	•	•	•	•	•	•	•	•	•
Black with Red Stripe Black with White Stripe	•	•	•	•	•	•	•		•	•	•	•	•	•	S	S S	S	•		
Gray with Black Stripe	•	•	•	•	•	•	•	•	•	•	•	•	•	•	•	•	•	S	•	•
Black	•	•	•	•	•	•	•	•	•	•	•	•	•	•	•	•	•	•	S	S
White	•	•	•	•	•	•	•	•	•	•	•	•	•	•	•	•	•	•	S	S
Beige	•	•	•	•	•	•	•	•	•	•	•	•	•	•	•	•	•	•	S	S
HULL Semi V-Hull															s	s	S	S	S	S
Hydra-Lift V-Hull	S	S	S	S	S	S	S	S	S	S	S	S	S	•	•	•	•	•	•	•
Keels	5	5	5	5	5	5	5	5	5	5	5	5	3	3	3	3	3	3	•	•
FLOOR/CARPET Treated Floor with Lifetime Warranty	S	S	S	S	S	S	S	S	S	S	S	S	S	S	S	S	S	S	S	S
6-Year Carpet Warranty	S	S	S	S	S	S	S	S	S	S	S	S	s	S	S	S	S	S	•	•
Vinyl Floor Covering	S	S	S	S	S	S	S	S	S	S	S	S	S	S	S	S	S	S	S	S
Snap-In Carpet	0	0	0	0	0	0	0	0	0	0	0	0	0	0	0	0	0	•	•	•
CONSOLE/DASH Tachometer	S	S	S	S	s	S	S	S	S	S	S	S	S	S	S	S	S	S		
Speedometer	S	S	S	S	S	S	S	S	S	S	S	S	S	S	S	S	S	S	•	
Volt Meter	S	S	S	S	S	S	S	S	S	S	S	•	•	•	•	•	•	•	•	•
Fuel Gauge	S	S	S	S	S	S	S	S	S	S	S	S	S	S	S	S	S	•	•	•
STEREO AM/FM Stereo with Auxiliary J-Port for MP3 Player Audio Speakers	S S	S S	S S	S S	S S	S S	S S	S S	S S	s	0	0	0	0	0	0	0	0	•	•
LIVEWELL	-								_						-			-		
Stern Livewell (gal.)	(25) ART	(25) ART	(25) ART	(25) ART	(25) ART	(23) ART	(15) ART	(25) ART	(15) ART	(28) ART	(25) ART	(25) ART			•	•				•
Bow Livewell (gal.)	(15) AT	(15) AT	(15) AT	(15) AT	(15) AT	(15) AT	(15) AT	(18) AT	(12) AT	(15) AT	(15) AT	(15) AT	(25) AT	(25) AT	(25) AT	(25) AT	(25) AT	(18) AT	(21) AT	(21) AT
TROLLING MOTOR Trolling Motor Plug	S	S	S	S	S	S	S	S	S	S	S	S	S	S	S	S	S	S		•
SEATING Movable Pedestal	(3)	(3)	(3)	(3)	(3)	(3)	(3)	(3)	(3)	(3)	(3)	(3)	(3)	(3)	(2)	(2)	(2)	(1)	(1)	(2)
Stationary Pedestal Movable Helm Pedestal with Slider	s	S	S	S	S	S	S	S	S	S	S	S	s	S	S	s	s	•	(1)	•
Movable Helm Pedestal	•	•	•	•	•	•	•	•	•	•	•	•	•	•	•	•	•	S	•	•
Flip-Up Jump Seats	•	•	•	•	•	S	S	S	S	0	0	0	0	0	0	•	•	•	•	•
Fishing Seat	S	S	S	S	S	S	S	S	S	S	S	S	S	S	S	S	S	S	S	S (7)
Seat Bases Seats	(6)	(6)	(6)	(5)	(5)	(6)	(6)	(6)	(6)	(6) (3)	(6) (3)	(6) (3)	(6)	(6) (3)	(5)	(5)	(5)	(6)	(3)	(3)
STORAGE	(3)	(5)	(5)	(2)	(2)	(5)	(5)	(0)	(5)	(3)	(3)	(3)	(3)		(2)	(2)	(2)	(2)	(2)	
7.5' Bow Center Rod Storage	S	S	S	S	S	•	•	•	•	S	S	•	•	•	•	•	•	•	•	•
Port Rod Storage	8'	6'	6'	6'	6'	8'	6'	8'	6'	8'	8'	6'	6'	6'	6'	6'	6'	•	•	•
Rod Storage In-Floor Rod Storage	S 8'	S 8'	S 8'	S 8'	S 8'	S 8'	S 8'	S 8'	S .	S 8'	s •	<u>s</u>	S .	S .	S .	S .	S .	· ·	S .	<u>s</u>
MISCELLANEOUS																				
Cleats	6″	6″	6"	6″	6″	6″	6″	6″	6″	6″	6″	6″	6″	6″	6″	6″	6″	6″	6″	6″
Navigation Lights Reinforced for Downriggers	S	S	S	S	S	S	S	S	S	S	S .	S .	S .	S .	<u>s</u>	S	<u>s</u>	S	<u>s</u>	<u>s</u>
Battery Charger	S S	S S	S S	S S	S S	S S	S S	S	S O	S O	0	0	0	0	0	0	0	0	•	0
2-Step Boarding Ladder	0	0	0	0	0	0	0	0	0	0	0	0	0	0	0	0	0	•	•	•
Ski Tow	•	•	•	•	•	•	•	•	0	•	0	0	•	•	0	•	•	•	•	•
Ski Pylon	O S	•	•	•	•	0	0	0	•	0	•	•	•	•	•	•	•	•	•	· ·
Hydraulic Steering Tilt Steering	S	S	O S	O S	O S	S S	O S	0	O S	S	O S	•	0	0	•	•	•		•	· ·
Twice Baked Urethane Paint	S	S	S	S	S	S	S	S	S	S	S	S	S	S	S	S	S	S	S	S
Yarblow Ventilation System	S	S	S	S	S	S	S	•	•	•	•	•	•	•	•	•	•	•	•	•
Integrated Gunnel Track System	S	S	S	S	S	S	S	•	•	•	•	•	•	•	•	•	•	•	•	•
CANVAS Fisherman's Top	0	0	0	0	0	0	0	0	0	0	0		0		0	0				
Side Curtains	0	0	•	0	•	0	0	0	0	0	0	•	0	•	0	0	•	•	•	•
Aft Curtains	0	0	•	0	•	0	0	0	0	0	0	•	0	•	0	0	•	•	•	•
Walk-Through Curtains	0	0	•	0	•	0	0	0	0	0	0	•	0	•	0	0	•	•	•	•
Bow Cover Cockpit Cover	0	0	•	0	•	0	0	0	0	0	0	•	0	•	0	0	•	•	•	•
Cockpit Cover Mooring Cover	0	0	•	0	•	0	0	0	0	0	0	0	0	0	0	0	0	0	0	0
Full Enclosure	0	0	•	0	•	0	0	0	0	0	0	0	0	0	0	0	0	0	0	0
Trailerable Ratchet Cover	0	0	0	0	0	0	0	0	0	0	0	0	0	0	0	0	0	0	0	0

COLORS	222 PHANTOM OS	202 PHANTOM OS	202 PHANTOM	182 PHANTOM	172 OSPREY	162 OSPREY	162 PRO TRACER	160 PRO LODGE	SPORTSMAN 20	1866 SPORTSMAN	1660 SPORTSMAN
Full Paint - Pewter Hull with Red Stripe				•	•	•		S	•		
Full Paint - Pewter Hull with Blue Stripe	S	S	S	S	•	•	•	•	S	•	•
Full Paint - Pewter Hull with Black Stripe	S	S	S	S	•	•	•	•	•	•	•
Full Paint - Pewter Hull with White Stripe	S	S	S	S	•	•	•	•	•	•	•
Full Paint - Camel	•	•	•	•	•	•	•	•	S	S	S
Full Paint - OD Green Full Paint - Gray				•	•	•	•	•	S S	S	S S
Full Paint - White	•	•		•	•	•	•	•	S	•	•
Pewter Hull with Red Graphic	S	S	S	S	S	S	S	S	•	0	0
Pewter Hull with Blue Graphic	S	S	S	S	S	S	S	S	•	0	0
Pewter Hull with Black Graphic	S	S	S	S	S	S	S	•	•	0	0
Interior Paint - Camel	•	•	•	•	•	•	•	•	•	S	S
Interior Paint - OD Green	•	•	•	•	•	•	•	•	•	S	S
Interior Paint - Gray	•	•	•	•	S	S	•	S	•	0	0
Clear Coated Interior	S	S	S	S	•	•	•	•	•	•	•
HULL V-Hull	S	S	S	S	S	S	S	S	S		
Mod V-Hull	•	•	•	•	•	•	•	•	•	S	s
FLOOR/CARPET				-						5	
Treated Floor with Lifetime Warranty	S	S	S	S	S	S	S	S	S	S	S
Vinyl Floor Covering	S	S	S	S	S	S	S	S	S	S	S
CONSOLE/DASH Safety Glass Windshield							s				
Curved Safety Glass Windshield	•	•	•	•	S	S	•	•	•	•	•
Welded Safety Glass Windshield	S	S	S	S	•	•	•	•	•	•	•
Elevated Console	S	S	S	S	S	S	S	•	•	•	•
Tachometer	S	S	S	S	S	S	•	•	•	•	•
Speedometer	S	S	S	S	S	S	•	•	•	•	•
Volt	S	S	S	S	S	S	•	•	S	•	•
Fuel Gauge	S	S	S	S	S	S	S	S	S	S	S
Bow Livewell (gal.)				•	(26)	(26)	(26)	(26)	•		
Seat Storage Boxes	•	•		•	•		•	2	0	0	0
Seat Storage Boxes with Hatch	•	•	•	•	•	•	2	3	•	•	•
Deluxe Helm & Companion	0	0	0	•	•	•	•	•	•	•	•
High-back Cushioned/Foldable	•	•	•	•	•	•	2	2	•	•	•
Pedestals	2	2	2	2	2	2	•	 0	•	•	•
Jump Seats	0	0	0	0	0		0	0			
STORAGE Under Console Storage with Shelf	S										
		S	s	s	S	S	S				
Bow Storage	S	S S	S	S	S S	S S	S S	• S		• S	
Bow Storage Open Rod Storage	S S	S S S	S S	S S S	S S S	S S S	S S S	• S S	• S S	• S S	• S S
Open Rod Storage MISCELLANEOUS Tackle Tray		S	S	S	S	S	S	S	S	S	S
Open Rod Storage MISCELLANEOUS	S	S S	S S	S S	S S						
Open Rod Storage MISCELLANEOUS Tackle Tray	S S	S S S	S S	S S S	S S	S S S	S S S	S S S	S S S	S S S	S S
Open Rod Storage MISCELLANEOUS Tackle Tray Toe Holds	S S S	S S S S	S S S	S S S S	S S S S						
Open Rod Storage MISCELLANEOUS Tackle Tray Toe Holds Navigation Lights Steering Tilt Steering	S S S S ·	S S S S S S	S S S S S ·	S S S S S S S	S S S S S S S	S S S S S S S	S S S S	S S S S S	S S S S S	S S S S S	S S S S S
Open Rod Storage MISCELLANEOUS Tackle Tray Toe Holds Navigation Lights Steering	S S S S S	S S S S S S	S S S S S S	S S S S S S	S S S S S S	S S S S S S	S S S S S •	S S S S Tiller •	S S S S Tiller •	S S S S Tiller •	S S S S Tiller •
Open Rod Storage MISCELLANEOUS Tackle Tray Toe Holds Navigation Lights Steering Tilt Steering Hydraulic Tilt Steering Bilge Pump	S S S S • S S S	S S S S S S S S S S	S S S S S S O S	S S S S S S O S	S S S S S S O S	S S S S S S O S	S S S S S • • S	S S S S Tiller • S	S S S S Tiller • S	S S S S Tiller • S	S S S S Tiller • S
Open Rod Storage MISCELLANEOUS Tackle Tray Toe Holds Navigation Lights Steering Tilt Steering Hydraulic Tilt Steering Bilge Pump NMMA Certification	\$ \$ \$ \$ \$ \$ \$ \$ \$ \$ \$ \$ \$ \$ \$ \$ \$ \$ \$	S S S S S S S S S S S S	\$ \$ \$ \$ \$ \$ \$ \$ \$ \$ \$ \$ \$ \$ \$ \$ \$ \$ \$	S S S S S O S S S S S	S S S S S O S S S S S S	S S S S S O S S S S S S	\$ \$ \$ \$ \$ \$ \$ \$ \$ \$ \$ \$ \$ \$ \$ \$ \$ \$ \$	S S S Tiller • S S S	S S S S Tiller • S S S	S S S S Tiller • S S S	S S S S Tiller • S S S
Open Rod Storage MISCELLANEOUS Tackle Tray Toe Holds Navigation Lights Steering Tilt Steering Hydraulic Tilt Steering Bilge Pump NMMA Certification Injected Foam Flotation	S S S S S S S S S S S S	S S S S S S S S S S S S	S S S S S S O S S S S S S S S	S S S S S S O S S S S S S S S S S S S	S S S S S S O S S S S S S S	S S S S S S O S S S S S S S S	\$ \$ \$ \$ \$ \$ \$ \$ \$ \$ \$ \$ \$ \$ \$ \$ \$ \$ \$	S S S S Tiller • S S S S	S S S S Tiller • S S S S	S S S S Tiller • S S S S S	S S S S Tiller • S S S S
Open Rod Storage MISCELLANEOUS Tackle Tray Toe Holds Navigation Lights Steering Tilt Steering Hydraulic Tilt Steering Bilge Pump NMMA Certification Injected Foam Flotation Bow Rails	S S S S S S S S S S S S S O	S S S S S S S S S S O	S S S S S S S S S S S O	S S S S S S S S S S S O	S S S S S S S S S S S S S O	S S S S S S S S S S S S S S S S O	\$ \$ \$ \$ \$ \$ \$ \$ \$ \$ \$ \$ \$ \$ \$ \$ \$ \$ \$	S S S Tiller • S S S S O	S S S S Tiller • S S S S S	S S S S Tiller • S S S S •	S S S S Tiller • S S S S S S S S S S S S S
Open Rod Storage MISCELLANEOUS Tackle Tray Toe Holds Navigation Lights Steering Tilt Steering Hydraulic Tilt Steering Bilge Pump NMMA Certification Injected Foam Flotation Bow Rails Coaming Gunnel with Watershed Channel	S S S S S S S S S S S S S S S S S S S	S S S S S S S S S S S S S S S S S S S	\$ \$ \$ \$ \$ \$ \$ \$ \$ \$ \$ \$ \$ \$ \$ \$ \$ \$ \$	S S S S S S S S S S S S S S S S S S	\$ \$ \$ \$ \$ \$ \$ \$ \$ \$ \$ \$ \$ \$ \$ \$ \$ \$ \$	S S S S S S S S S S S S S S S S S S S	\$ \$ \$ \$ \$ \$ \$ \$ \$ \$ \$ \$ \$ \$ \$ \$ \$ \$ \$	S S S S Tiller • • S S S O •	S S S S Tiller • • S S S S S	S S S S Tiller • • S S S · •	S S S S Tiller • • S S S S S ·
Open Rod Storage MISCELLANEOUS Tackle Tray Toe Holds Navigation Lights Steering Till Steering Hydraulic Till Steering Bilge Pump NMMA Certification Injected Foam Flotation Bow Rails Coaming Gunnel with Watershed Channel Cleats	S S S S S S S S S S S S S S S S S S S	S S S S S S S S S S O	\$ \$ \$ \$ \$ \$ \$ \$ \$ \$ \$ \$ \$ \$ \$ \$ \$ \$ \$	\$ \$ \$ \$ \$ \$ \$ \$ \$ \$ \$ \$ \$ \$ \$ \$ \$ \$ \$	\$ \$ \$ \$ \$ \$ \$ \$ \$ \$ \$ \$ \$ \$ \$ \$ \$ \$ \$	S S S S S S S S S S S S S S S S S S S	\$ \$ \$ \$ \$ \$ \$ \$ \$ \$ \$ \$ \$ \$ \$ \$ \$ \$ \$	S S S Tiller • S S S S O	S S S S Tiller • S S S S S	S S S S Tiller • S S S S •	S S S S Tiller • S S S S S S S S S S S S S
Open Rod Storage MISCELLANEOUS Tackle Tray Toe Holds Navigation Lights Steering Tilt Steering Hydraulic Tilt Steering Bilge Pump NMMA Certification Injected Foam Flotation Bow Rails Coaming Gunnel with Watershed Channel	S S S S S S S S S S S S S S S S S S S	S S S S S S S S S S S S S S S S S S S	\$ \$ \$ \$ \$ \$ \$ \$ \$ \$ \$ \$ \$ \$ \$ \$ \$ \$ \$	S S S S S S S S S S S S S S S S S S	\$ \$ \$ \$ \$ \$ \$ \$ \$ \$ \$ \$ \$ \$ \$ \$ \$ \$ \$	S S S S S S S S S S S S S S S S S S S	\$ \$ \$ \$ \$ \$ \$ \$ \$ \$ \$ \$ \$ \$ \$ \$ \$ \$ \$	S S S S Tiller • S S S S O • •	S S S S Tiller • • S S S S S S S S	S S S S S Tiller • • • • \$ S S S • • •	S S S S S Tiller • • • • • • • • • • • • • • • • • • •
Open Rod Storage MISCELLANEOUS Tackle Tray Toe Holds Navigation Lights Steering Tilt Steering Hydraulic Tilt Steering Bilge Pump NMMA Certification Injected Foam Flotation Bow Rails Coaming Gunnel with Watershed Channel Cleats In-Floor Fish Box	S S S S S S S S S S S S S S O O	S S S S S S S S S S S S S S S S S S S	\$ \$ \$ \$ \$ \$ \$ \$ \$ \$ \$ \$ \$ \$ \$ \$ \$ \$ \$	\$ \$ \$ \$ \$ \$ \$ \$ \$ \$ \$ \$ \$ \$ \$ \$ \$ \$ \$	\$ \$ \$ \$ \$ \$ \$ \$ \$ \$ \$ \$ \$ \$ \$ \$ \$ \$ \$	S S S S S S S S S S S S S S S S S S S	\$ \$ \$ \$ \$ \$ \$ \$ \$ \$ \$ \$ \$ \$ \$ \$ \$ \$ \$	S S S S Tiller • • S S S S O • •	S S S S Tiller • • S S S S S • • S S S • •	S S S S Tiller • • S S S S • • •	S S S S Tiller • • S S S • • •
Open Rod Storage MISCELLANEOUS Tackle Tray Toe Holds Navigation Lights Steering Tilt Steering Hydraulic Tilt Steering Bilge Pump NMMA Certification Injected Foam Flotation Bow Rails Coaming Gunnel with Watershed Channel Cleats In-Floor Fish Box Offshore Bracket with Auxiliary Mount	S S S S S S S S S S S S S S S S S S S	S S S S S S S S S S S S S S S S S S S	S S S S S S S S S S S S S S S S S S S	S S S S S S S S S S S S S S S S S S S	\$ \$ \$ \$ \$ \$ \$ \$ \$ \$ \$ \$ \$ \$ \$ \$ \$ \$ \$	S S S S S S S S S O O S S S O O S S S S	S S S S S S S S S S S S S S S S S S S	S S S S Tiller • • S S S O • • •	S S S S Tiller • S S S S S S S S • •	S S S S S Tiller • • • • • • • • • • • • • • • • • • •	S S S S S Tiller • • • • • • • • • • • • • • • • • • •
Open Rod Storage MISCELLANEOUS Tackle Tray Toe Holds Navigation Lights Steering Till Steering Hydraulic Tilt Steering Bilge Pump NMMA Certification Injected Foam Flotation Bow Rails Coaming Gunnel with Watershed Channel Cleats In-Floor Fish Box Offshore Bracket with Auxiliary Mount Bow Fish Box Transom Fish Box with Sink Basin Transom Doors	S S S S S S S S S S S S S S S S S S S	\$ \$ \$ \$ \$ \$ \$ \$ \$ \$ \$ \$ \$ \$ \$ \$ \$ \$ \$	S S S S S S S S S S S S S S S S S S S	\$ \$ \$ \$ \$ \$ \$ \$ \$ \$ \$ \$ \$ \$ \$ \$ \$ \$ \$	\$ \$ \$ \$ \$ \$ \$ \$ \$ \$ \$ \$ \$ \$ \$ \$ \$ \$ \$	\$ \$ \$ \$ \$ \$ \$ \$ \$ \$ \$ \$ \$ \$ \$ \$ \$ \$ \$	S S S S S S S S S S S S S S S S S S S	S S S S Tiller • • S S S S O • • • • • • • • • • • • •	S S S Tiller • • S S S S S S • • • • • • • • • • •	S S S S S Tiller S S S S S S S O	S S S S S S S S S S S S O
Open Rod Storage MISCELLANEOUS Tackle Tray Toe Holds Navigation Lights Steering Tilt Steering Hydraulic Tilt Steering Bilge Pump NMMA Certification Injected Foam Flotation Bow Rails Coaming Gunnel with Watershed Channel Cleats In-Floor Fish Box Offshore Bracket with Auxiliary Mount Bow Fish Box Transom Fish Box with Sink Basin Transom Doors Wash-Down Kit	S S S S S S S S S S S S S S S S S S S	S S S S S S S S S S S S S S S S S S S	\$ \$ \$ \$ \$ \$ \$ \$ \$ \$ \$ \$ \$ \$ \$ \$ \$ \$ \$	\$ \$ \$ \$ \$ \$ \$ \$ \$ \$ \$ \$ \$ \$ \$ \$ \$ \$ \$	\$ \$ \$ \$ \$ \$ \$ \$ \$ \$ \$ \$ \$ \$ \$ \$ \$ \$ \$	S S S S S S S S S S S S S S S S S S S	\$ \$ \$ \$ \$ \$ \$ \$ \$ \$ \$ \$ \$ \$ \$ \$ \$ \$ \$	S S S S S S S S S S O · · · · · · · · ·	S S S S S S S S S S S S S S S S S S S	S S S S S S S S S S S S S S O O O	S S S S S S S S S S S S S S O O O
Open Rod Storage MISCELLANEOUS Tackle Tray Toe Holds Navigation Lights Steering Till Steering Hydraulic Till Steering Bilge Pump NMMA Certification Injected Foam Flotation Bow Rails Coaming Gunnel with Watershed Channel Cleats In-Floor Fish Box Offshore Bracket with Auxiliary Mount Bow Fish Box Transom Fish Box with Sink Basin Transon Doors Wash-Down Kit Tower	S S S S S S S S S S S S S S S S S S S	\$ \$ \$ \$ \$ \$ \$ \$ \$ \$ \$ \$ \$ \$ \$ \$ \$ \$ \$	S S S S S S S S S S S S S S S S S S S	\$ \$ \$ \$ \$ \$ \$ \$ \$ \$ \$ \$ \$ \$ \$ \$ \$ \$ \$	\$ \$ \$ \$ \$ \$ \$ \$ \$ \$ \$ \$ \$ \$ \$ \$ \$ \$ \$	\$ \$ \$ \$ \$ \$ \$ \$ \$ \$ \$ \$ \$ \$ \$ \$ \$ \$ \$	S S S S S S S S S S S S S S S S S S S	S S S S Tiller • • S S S S O • • • • • • • • • • • • •	S S S Tiller • • S S S S S S • • • • • • • • • • •	S S S S S Tiller S S S S S S S O	S S S S S S S S S S S S S S S S S S S O
Open Rod Storage MISCELLANEOUS Tackle Tray Toe Holds Navigation Lights Steering Tilt Steering Hydraulic Tilt Steering Bilge Pump NMMA Certification Injected Foam Flotation Bow Rails Coaming Gunnel with Watershed Channel Cleats In-Floor Fish Box Offshore Bracket with Auxiliary Mount Bow Fish Box Transom Fish Box with Sink Basin Transom Doors Wash-Down Kit Tower	S S S S S S S S S S S S S S S S S S S	S S S S S S S S S S S S S S S S S S S	\$ \$ \$ \$ \$ \$ \$ \$ \$ \$ \$ \$ \$ \$	\$ \$ \$ \$ \$ \$ \$ \$ \$ \$ \$ \$ \$ \$ \$ \$ \$ \$ \$	\$ \$ \$ \$ \$ \$ \$ \$ \$ \$ \$ \$ \$ \$ \$ \$ \$ \$ \$	S S S S S S S S S S S S S S S S S S S	\$ \$ \$ \$ \$ \$ \$ \$ \$ \$ \$ \$ \$ \$ \$ \$ \$ \$ \$	S S S S Tiller • • S S S O • • • • • • • • • • • • • •	S S S S S S S S S S S S S S S S S S S	S S S S Tiller • • • • • • • • • • • • • • • • • • •	S S S S S S S S S S S S S S S O O O
Open Rod Storage MISCELLANEOUS Tackle Tray Toe Holds Navigation Lights Steering Till Steering Hydraulic Till Steering Bilge Pump NMMA Certification Injected Foam Flotation Bow Rails Coaming Gunnel with Watershed Channel Cleats In-Floor Fish Box Offshore Bracket with Auxiliary Mount Bow Fish Box Transom Fish Box with Sink Basin Transom Doors Wash-Down Kit Tower CanyAS Fisherman's Top	S S S S S S S S S S S S S S S S S S S	S S S S S S S S S S S S S S S S S S S	\$ \$ \$ \$ \$ \$ \$ \$ \$ \$ \$ \$ \$ \$ \$ \$ \$ \$ \$	\$ \$ \$ \$ \$ \$ \$ \$ \$ \$ \$ \$ \$ \$ \$ \$ \$ \$ \$	\$ \$ \$ \$ \$ \$ \$ \$ \$ \$ \$ \$ \$ \$ \$ \$ \$ \$ \$	S S S S S S S S S S S S S S S S S S S	\$ \$ \$ \$ \$ \$ \$ \$ \$ \$ \$ \$ \$ \$ \$ \$ \$ \$ \$	\$ \$ \$ \$ \$ \$ \$ \$ \$ \$ \$ \$ \$ \$ \$ \$ \$ \$ \$	S S S S S S S S S S S S S S S S S S S	S S S S Tiller • • • • • • • • • • • • • • • • • • •	S S S S S S S S S S S S S O O O O
Open Rod Storage MISCELLANEOUS Tackle Tray Toe Holds Navigation Lights Steering Tilt Steering Hydraulic Tilt Steering Bilge Pump NMMA Certification Injected Foam Flotation Bow Rails Coaming Gunnel with Watershed Channel Cleats In-Floor Fish Box Offshore Bracket with Auxiliary Mount Bow Fish Box Transom Fish Box with Sink Basin Transom Doors Wash-Down Kit Tower	S S S S S S S S S S S S S S S S S S S	S S S S S S S S S S S S S S S S S S S	\$ \$ \$ \$ \$ \$ \$ \$ \$ \$ \$ \$ \$ \$	\$ \$ \$ \$ \$ \$ \$ \$ \$ \$ \$ \$ \$ \$ \$ \$ \$ \$ \$	\$ \$ \$ \$ \$ \$ \$ \$ \$ \$ \$ \$ \$ \$ \$ \$ \$ \$ \$	S S S S S S S S S S S S S S S S S S S	\$ \$ \$ \$ \$ \$ \$ \$ \$ \$ \$ \$ \$ \$ \$ \$ \$ \$ \$	S S S S Tiller • • S S S O • • • • • • • • • • • • • •	S S S S S S S S S S S S S S S S S S S	S S S S Tiller • • • • • • • • • • • • • • • • • • •	S S S S S S S S S S S S S S S O O O



Longing to the flow flow to you?







SMOKER

TO SEE MORE INFORMATION ON OUR FINE SMOKER CRAFT BOATS, VISIT SMOKERCRAFT.COM

TO TALK TO THE DEALER NEAREST YOU, DIAL 866-719-7873. Connects directly to dealer. Please call during business hours.



IN MEMORIAM

This catalog is dedicated to Peter Spiegel (1963 - 2016) who served as Regional Sales Director and was a valuable part of the Smoker Craft, Inc. team for 21 years.

FOLLOW US **f D You Ube CERTIFIED** using **LB Cartor** standards

CE



© 2016 BRP US Inc. (BRP). All rights reserved. Trademarks of Bombardier Recreational Products Inc. or its affiliates. In the interest of continually developing the finest products possible, Smoker Craft reserves the right to change products and specifications without notice. All representations in this catalog are believed to be correct at the time of publication. Some optional equipment may be shown in some photographs. Some models may not be available outside the United States. Printed in U.S.A. 12/16